

NOVOHALL Rotary Sensor Touchless

RFE-3200 CANopen Mobile Applications









Special Features

- Touchless hall technology
- Electrical range 360°
- 2 part design, mechanically decoupled
- High protection class IP67, IP68, IP69K
- Resolution 14 bit
- Wear-free
- Temperature range -40 °C to +105 °C
- One and multi-channel versions
- Optimized for use in mobile applications with highest EMC requirements such as ISO pulses and high interferences to ISO 11452, exceeds E1 requirements
- Other configurations see separate data sheets

Applications

- Mobile working machines (industrial trucks, construction machinery, agricultural and forestry machinery)
- Marine applications

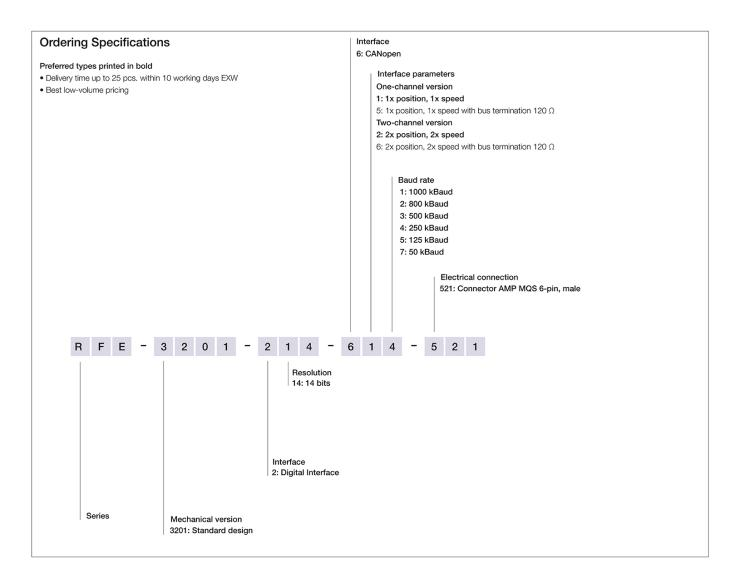
The 2 part design consisting of sensor and magnetic position marker offers great flexibility when mounting. The absence of shaft and bearing makes the assembly much less sensitive to axial and radial application tolerances - separate couplings are obsolete. Measurements can be made transmissively through any non-ferromagnetic material.

The sensor is perfectly suitable for use in harsh environmental conditions through the completely encapsulated electronics.

Description	
Material	Housing: high grade, temperature resistant plastic PBT GF30 with stainless steel inserts
Mounting	With 2 pan head screws M4x18 (included in delivery)
Fastening torque of mounting	max. 200 Ncm
Electrical connection	6-pin MQS-connector, code A, tinned contact according to drawing AMP-114-18063-126, Index A1 (Connector: AMP P/N 1-967616-1)
Mechanical Data	
Dimensions	See dimension drawing
Mechanical travel	continuous
Weight	approx. 50 g



Ordering Specifications

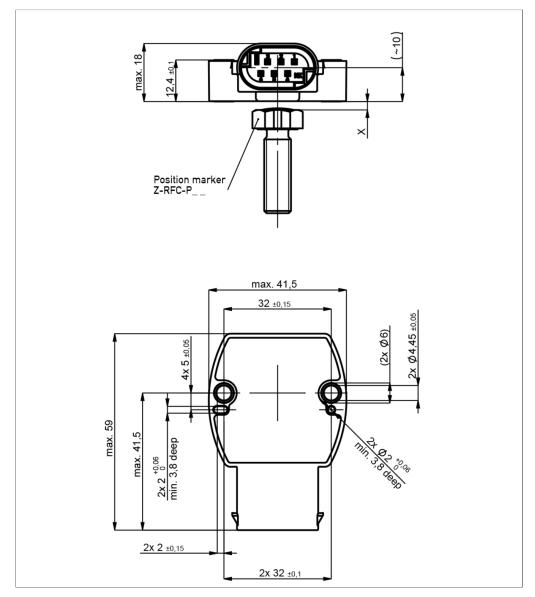


Accessories included in delivery

• 2x Pan head screws M4x18



Drawing



CAD data see www.novotechnik.de/en/download/caddata/



When the marking of the position marker points towards the connector, the sensor is near the electrical center position.



Technical Data



CANopen					

FS = Full scale: Signal span according to electrical measuring range



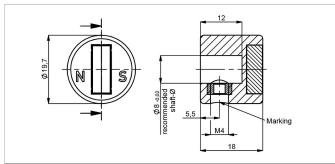
Connection Assignment

Connector
code 5
Pin 1
Pin 2
Pin 3, pin 6
Pin 4, pin 5









Z-RFC-P23

Position marker for fixation with threaded pin M4 (included in delivery)

Caution: For orientation of the output

characteristic please follow the user manual of the position marker!

the position marker!

Material PA6-GF Max. permitted ± 3 mm

radial offset

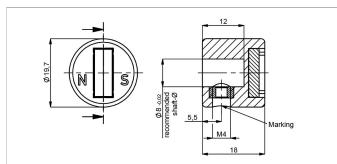
Operating temp. -40 ... +125°C

 P/N
 Pack. unit [pcs]

 400056074
 1

 400056085
 25





Z-RFC-P43

Position marker for fixation with threaded pin M4 (included in delivery)

Caution: For orientation of the output

characteristic please follow the user manual of

the position marker!

Material PA6-GF Max. permitted ± 3 mm

Max. permitted radial offset

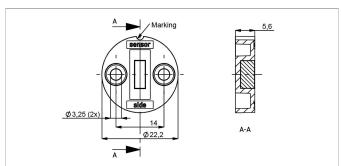
Operating temp. -40 ... +125°C

 P/N
 Pack. unit [pcs]

 400105041
 1

 400105042
 25





Z-RFC-P30

Position marker for frontal fixation with 2 cylinder

screws M3x8 (included in delivery).

Material PBT-GF
Max. permitted ± 1.5 mm

max. permitted ± radial offset

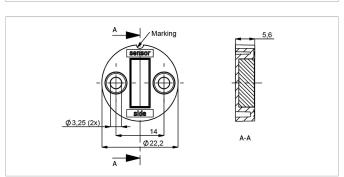
Operating temp. -40 ... +125°C

 P/N
 Pack. unit [pcs]

 400056086
 1

 400056087
 25





7-RFC-P31

Position marker for frontal fixation with 2 cylinder

screws M3x8 (included in delivery).

Material PBT-GF

Max. permitted ± 3 mm

radial offset


 Operating temp.
 -40 ... +125°C

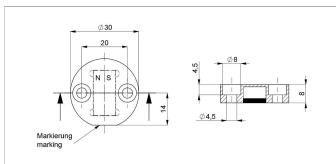
 P/N
 Pack. unit [pcs]

 400056088
 1

 400056089
 25







Z-RFC-P22

Position marker for frontal fixation with 2 cylinder head screws M4x20 (with screw lock, included in

Attention: Closed side of position marker faces the active side of sensor.

± 4 mm

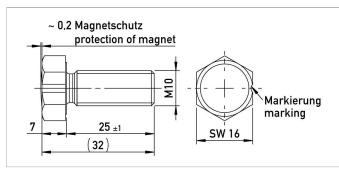
Material Aluminium, anodized

Max. permitted radial offset

Operating temp. -40 ... +125°C

P/N Pack. unit [pcs] 400106735 400106736 25





Z-RFC-P18

Screw position marker M10 x 25 mm, similar

DIN 933, magnet potted

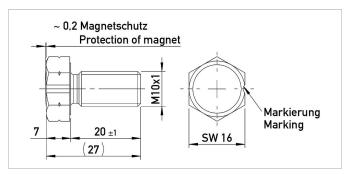
Material Aluminium, anodized

Max. permitted ± 3 mm radial offset

Operating temp. -40 ... +125°C

P/N Pack. unit [pcs] 400104756 400104757 25





Z-RFC-P28

Screw position marker M10x1 x 20 mm, similar

DIN 933, magnet potted

Material Aluminium, anodized ± 3 mm

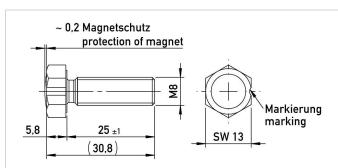
Max. permitted

radial offset

Operating temp. -40 ... +125°C

P/N Pack. unit [pcs] 400108462 400108463 25





Screw position marker M8 x 25 mm, similar DIN 933/ISO 4017, magnet potted Material Aluminium, anodized

Max. permitted ± 1.5 mm

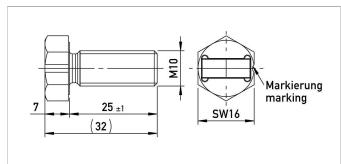
radial offset

Operating temp. -40 ... +125°C P/N Pack. unit [pcs]

400104754 400104755 25







Z-RFC-P20

Screw position marker M10 x 25 mm, similar

DIN 933

Material Aluminium, anodized

Max. permitted ± 3 mr

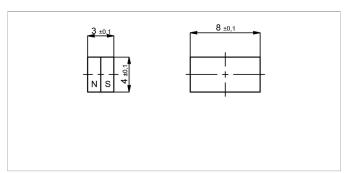
radial offset

Operating temp. -40 ... +125°C

P/N Pack. unit [pcs]

400104758 1 400104759 25





Z-RFC-P03

Magnet for direct application onto customer's shaft (see user manual).

We recommend mounting on non-magnetizable materials, otherwise the specified working distances will vary (e.g. reduction of approx. 20% with axial mounting on a magnetizable shaft).

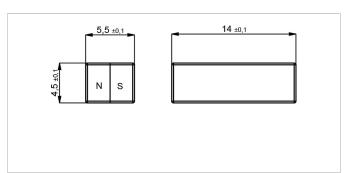
Max. permitted ± 1.5 mm

radial offset

Operating temp. -40 ... +125°C

P/N	Pack. unit [pcs]
400005658	1
400056081	50





Z-RFC-P04

Magnet for direct application onto customer's shaft (see user manual).

We recommend mounting on non-magnetizable materials, otherwise the specified working distances will vary (e.g. reduction of approx. 20% with axial mounting on a magnetizable shaft).

Max. permitted \pm 3 mm

radial offset

 Operating temp.
 -40 ... +125°C

 P/N
 Pack. unit [pcs]

 400005659
 1

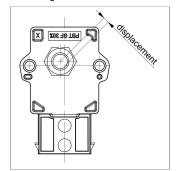
 400056082
 50



Working Distances Position Markers [mm] - One-channel Versions

		Z-RFC-P18 / P28	Z-RFC-P19	Z-RFC-P20	Z-RFC-P22	Z-RFC-P23	Z-RFC-P30	Z-RFC-P43
0.7 2.2 2.3	2.3 5	0 4.5	0 2.2	2.3 5	4.1 8.9	2.3 5	0.7 2.2	0 2.7

Lateral Magnet Offset



Lateral magnet offset will cause additional linearity error. The angle error, which is caused by radial displacement of sensor and position marker depends on the used position marker or magnet.

Additional Linearity Error at Radial Displacement - One-channel Versions

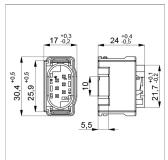
	·			
Z-RFC-P02 / P04 / P08	Z-RFC-P41 / P43 / P47	Z-RFC-P03 / P30	Z-RFC-P18 / P28	Z-RFC-P19
Z-RFC-P20 / P23 / P31				
0.5 mm: ±0.4°	0.5 mm: ±0.4°	0.5 mm: ±1.4°	0.5 mm: ±0.7°	0.5 mm: ±1.3°
1.0 mm: ±1.1°	1.0 mm: ±1.1°	1.0 mm: ±3.7°	1.0 mm: ±1.3°	1.0 mm: ±2.6°
2.0 mm: ±3.5°	2.0 mm: ±3.5°	2.0 mm: -	2.0 mm: ±3.3°	2.0 mm: -
Additional Linearity Error at R	adial Displacement - Redundant Vers	ions		
Z-RFC-P02 / P04 / P08	Z-RFC-P41 / P43 / P47	Z-RFC-P03 / P30	Z-RFC-P18 / P28	Z-RFC-P19
7-REC-P20 / P23 / P31				


0 . 0=7 . 0 . 7 . 00	= •	0 . 007 . 00	007 . 20	••
Z-RFC-P20 / P23 / P31				
0.5 mm: ±0.7°	0.5 mm: ±0.7°	0.5 mm: ±2.5°	0.5 mm: ±1.1°	0.5 mm: ±2.3°
1.0 mm: ±1.8°	1.0 mm: ±1.8°	1.0 mm: ±6.4°	1.0 mm: ±2°	1.0 mm: ±4.5°
2.0 mm: ±5,2°	2.0 mm: ±5.2°	2.0 mm: -	2.0 mm: ±4.6°	2.0 mm: -
1.0 mm: ±1.8°	1.0 mm: ±1.8°	1.0 mm: ±6.4°	1.0 mm: ±2°	1.0 mm: ±4.5°

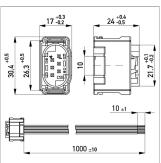


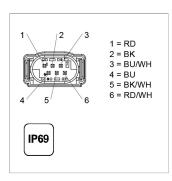
Connector System MQS











EEM-33-34

Connector kit MQS including

- 1 plug socket (female), PBT GF15, AMP P/N 1-967616-1
- 6 tinned contacts for cable cross-section area 0.25 ... 0.35 mm² (AWG 22), AMP-P/N 963727-1 or 5-962885-1
- 6 single conductor sealings AMP P/N 967067-2

Operating temp. -40 ... +120°C

P/N	Туре	
400005666	EEM-33-34	

EEM-33-24

Connector MQS AMP P/N 1-967616-1, 6-pin, PBT GF15, with lead wires 0.5 mm², PVC, 1 m, open ended

Operating temp. -40 ... +120°C Lead wires PVC, 6x0.5 mm

Lead wires	PVC, 6X0.5 mm ²			
P/N	Туре	Length		
400108029	EEM-33-24	1 m		



Novotechnik Messwertaufnehmer OHG P.O.Box 4220 73745 Ostfildern (Germany) Horbstrasse 12 73760 Ostfildern (Germany) Phone +49 711 4489-0 Fax +49 711 4489-118 info@novotechnik.de www.novotechnik.de



© Jan 10, 2023